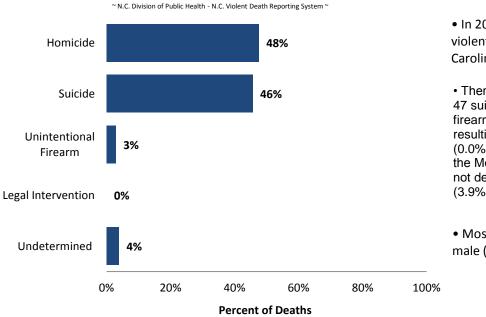
North Carolina Injury & Violence

CHILD VIOLENT DEATH IN NORTH CAROLINA, 2016

The North Carolina Violent Death Reporting System (NC-VDRS) is a CDC-funded statewide surveillance system that collects detailed information on deaths that occur in North Carolina resulting from violence: homicide, suicide, unintentional firearm deaths, legal intervention and deaths for which intent could not be determined. NC-VDRS is a multi-source system that gathers information from death certificates, medical examiner reports and law enforcement reports. The goal of this system is to aid researchers, legislators, and community interest groups in the development of public health prevention strategies to reduce violent deaths. NC-VDRS began collecting data in January 2004. This document summarizes child violent deaths among North Carolina residents for the year 2016.



• In 2016, there were a total of 103 violent deaths among North Carolina children ages 0-17.

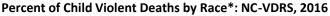
• There were 49 homicides (47.6%), 47 suicides (45.6%), 3 unintentional firearm deaths (2.9%), 0 deaths resulting from legal intervention (0.0%), and and 4 deaths for which the Medical Examiner's Office could not determine the manner of death (3.9%).

• Most of the child victims were male (67.0%).

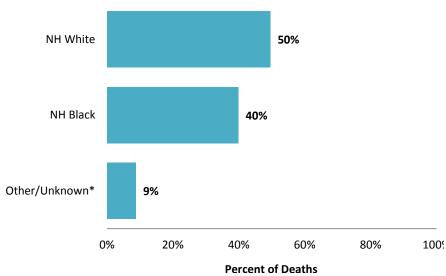
• Non-Hispanic (NH) whites accounted for the greatest percent

of deaths (49.5%), but NH black

children had a higher rate of violent death: 7.2 deaths per 100,000 population vs. 4.1 deaths per 100,000 population for white

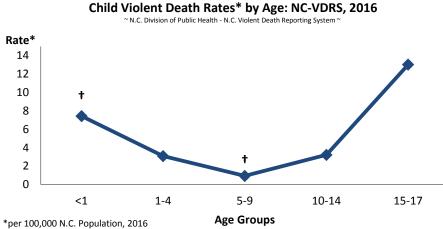


~ N.C. Division of Public Health - N.C. Violent Death Reporting System ~



*Other includes non-Hispanic Asian, non-HIspanic American Indian, and Hispanic

children.



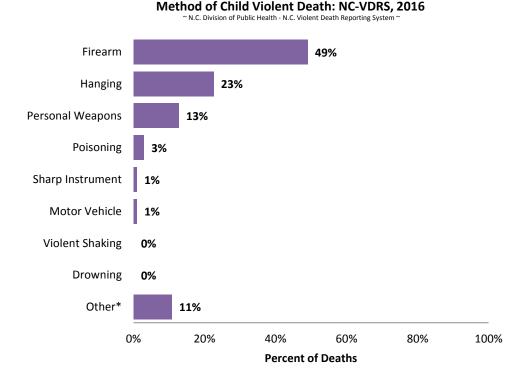
occurred among children ages 15-17 (13.0 deaths per 100,000 population).

• Children less than one year of age had the second highest rate of violent deaths (7.4 deaths per 100,000 population).

The highest child violent death rate

• The number of deaths among children younger than 1 and 5-9 was less than 10 and is therefore unreliable.

*per 100,000 N.C. Population, 2016 † Less than 10 deaths, rate unreliable



• Firearms were involved in 49.0% of all child violent deaths. This percentage was propelled by the high number of firearm related deaths (n=36) among children ages 15-17.

• Hanging was the second most common cause of violent death among children (22.5%).

• Personal weapons were the most common causes of death among children under the age of one, while hanging, strangulation, or suffocation were the most common method of death among children ages 10-14.

* Other includes: non-powder gun, blunt instrument, unknown, fall, fire or burns, intentional neglect, (e.g., starving a baby or oneself), and other transport vehicle, (e.g., trains, planes, boats)

More information on child violence prevention can be found at:

State Resource Partners North Carolina Division of Social Services: Child Protective Services Contact: (919) 733-4622 www.ncdhhs.gov/dss/cps/ National Resources Children's Bureau Contact: Carlis Williams (404) 562-2900 www.acf.hhs.gov/programs/cb

The North Carolina Violent Death Reporting System is supported by Cooperative Agreement 5NU17/CE002613-05-00 from the Centers for Disease Control and Prevention (CDC).





N.C. Division of Public Health / www.publichealth.nc.gov / Injury Epidemiology & Surveillance Unit/ 919-707-5425 N.C. Violent Death Reporting System / 919-707-5432 State of North Carolina / Department of Health and Human Services / www.ncdhhs.gov N.C. DHHS is an equal opportunity employer and provider. 2016 FINAL DATA 11/18

Please see the NC-VDRS Annual Report for additional data and technical information.

NORTH CAROLINA INJURY AND VIOLENCE PREVENTION

www.injuryfreenc.ncdhhs.gov

11/18