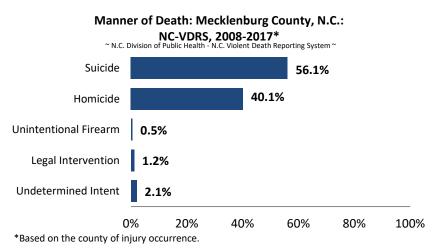
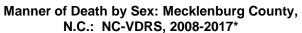


VIOLENT DEATH IN NORTH CAROLINA: MECKLENBURG COUNTY INCIDENTS, 2008-2017

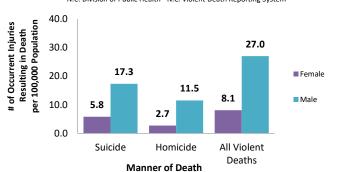
The North Carolina Violent Death Reporting System (NC-VDRS) is a CDC-funded statewide surveillance system that collects detailed information on deaths that occur in North Carolina resulting from violence: homicide, suicide, unintentional firearm deaths, legal intervention and deaths for which intent could not be determined. NC-VDRS is a multi-source system that gathers information from death certificates, medical examiner reports and law enforcement reports. The goal of this system is to aid researchers, legislators, and community interest groups in the development of public health prevention strategies to reduce violent deaths. All deaths reported in this document are based on location of occurrence rather than residence and, instead of a rate, the ocurrent ratio is reported. This statistic is derived from the total number of violent deaths resulting from injuries in a specified geographic region divided by the number of residents in this region. This document summarizes all fatal injuries from violence that occurred in Mecklenburg County for the years 2008-2017.



- For the years 2008-2017, there were 1,690 violent deaths from injuries sustained in Mecklenburg County. Of these 1,690 deaths, 1,626 were N.C. residents (96.2%) and 1,531 were Mecklenburg County residents (90.6%).
- There were 948 suicides (56.1%), 678 homicides (40.1%), 9 unintentional firearm deaths (0.5%), 20 deaths from legal intervention (1.2%) and 35 deaths of undetermined intent (2.1%).
- In Mecklenburg County, the suicide ratio was 3.0 times higher in males than females, and the homicide ratio was 4.3 times higher in males than in females.
- Patterns of suicide and homicide differed by race. Suicide victims were more likely to be non-Hispanic (NH) white than NH black. NH whites had 16.2 suicides per 100,000 population versus 6.3 suicides per 100,000 population in NH blacks. All other racial groups combined had 71 suicides.
- In contrast, NH blacks had 16.0 homicides per 100,000 population as opposed to NH whites who had 2.1 homicides per 100,000 population. All other racial groups combined had 84 homicides.



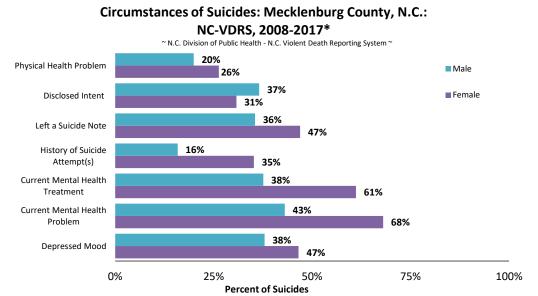
 $^{\sim}$ N.C. Division of Public Health - N.C. Violent Death Reporting System $^{\sim}$



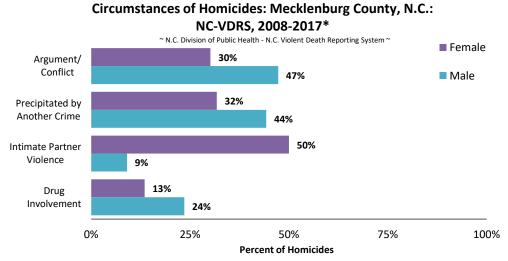
Manner of Death by Race: Mecklenburg County, N.C.: NC-VDRS, 2008-2017*

~ N.C. Division of Public Health - N.C. Violent Death Reporting System ~ # of Occurrent Injuries Resulting in Death per 100,000 Population 40.0 ■ NH white 30.0 22.2 ■ NH Black 17.1 16.2 16.0 20.0 Other Race 9.1 6.3 _{5.1} 10.0 4.7 2.1 0.0 Suicide Homicide All Violent Deaths Manner of Death

- Suicides and homicides displayed dissimilar age patterns. Homicides peaked among those 20-24 with 22.9 homicides per 100,000, where suicides peaked among those 85 and older with 17.4 suicides per 100,000.
- The majority of homicides (78.8%) and almost half of suicides (49.3%) were committed using firearms.
- Suspicion of intoxication was reported in 24.6% of homicides and 29.2% of suicides.
- For homicide incidents where one or more suspects were identified, the relationship of the victim to the suspect was known (current or former spouse/boyfriend/girlfriend, family, friend or acquaintance) more frequently for female (77.3%) than male (53.6%) victims.



- *Based on the county of injury occurrence. 95.9% of cases had circumstance information. 33 males and 6 females were missing circumstance information.
- †There were less than or equal to 5 deaths



- *Based on the county of injury occurrence. 91.9% of cases had circumstance information. 46 males and 9 females were missing circumstance information.
- †There were less than or equal to 5 deaths

- 37.9% of male and 46.6% of female Mecklenburg County suicide victims with circumstance information were characterized as being currently depressed when they completed suicide.
- 68% of female and 43.1% of male suicide victims were characterized as having a current mental health problem.
- Females (35.2%) were more likely to have attempted suicide in the past as compared to males (15.9%).
- Arguments or conflicts were more likely to be a contributing factor for male homicides (47.3%) than for female homicides (30.2%).
- 31.8% of female homicides and 44.3% of male homicides were precipitated by another crime such as robbery, burglary or drug trafficking.
- Intimate partner violence was a contributing factor in 50.0% of female homicides, but only 9.1% of male homicides.

The North Carolina Violent Death Reporting System is supported by Cooperative Agreement 5NU17/CE002613-05-00 from the Centers for Disease Control and Prevention (CDC).





N.C. Division of Public Health / www.publichealth.nc.gov / Injury Epidemiology & Surveillance Unit/ 919-707-5425

N.C. Violent Death Reporting System / 919-707-5432

State of North Carolina / Department of Health and Human Services / www.ncdhhs.gov

N.C. DHHS is an equal opportunity employer and provider. 2017 FINAL DATA 5/19

Please see the NC-VDRS 2017 Annual Report for additional data and technical information.