## **Richmond County**

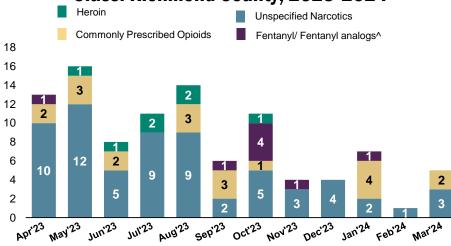


NC)DETEC

4/15/2024

# **14** OPIOID OVERDOSE EMERGENCY DEPARTMENT VISITS

## Opioid Overdose ED Visits Last 12 Months by Drug Class: Richmond County, 2023-2024\*

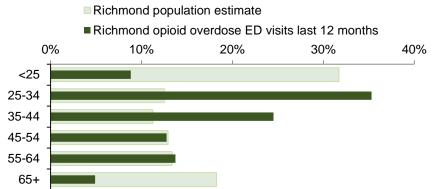


Note: ED visit data is provisional; YTD: Year to date;

For case definitions, go to

https://www.inuryfreenc.ncdhhs.gov/DataSurveillance/poisoning/SummaryTableforPoisoningDefinitions.pdf

### **Opioid Overdose ED Visits by Age Group**

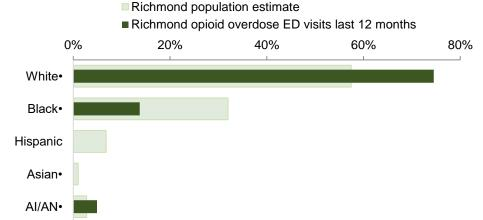




2024\*YTD

Source: NC DETECT: Data Source: ED; Custom Event: Overdose: Opioid Overdose V.2 (ICD-9/10-CM)

### **Opioid Overdose ED Visits by Race Ethnicity**



•Non-hispanic, <u>except</u> when ethnicity data are missing or incomplete (less than 85% ethnicity data available); if ethnicity is missing, race categories include both Hispanic and Non-Hispanic. Al/AN (American Indian/ Alaskan Native).

**Note:** NC DETECT is North Carolina's statewide syndromic surveillance system. There may be data quality issues affecting our counts: counties with <10 cases may not be true lack of opioid overdose cases but data quality issues; additionally, some hospitals use non-specific poisoning codes rather than specific opioid poisoning codes. For questions contact SubtanceUseData@dhhs.nc.gov

#### NORTH CAROLINA INJURY AND VIOLENCE PREVENTION

#### www.injuryfreenc.ncdhhs.gov